

Absence Management

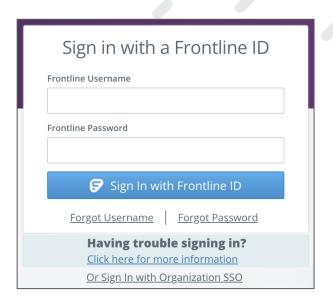
SIGNING IN

Go to <u>app.frontlineeducation.com</u>. Enter your username and password and click **Sign In**. Or, if applicable, use the organization SSO link.

LOGIN SUPPORT

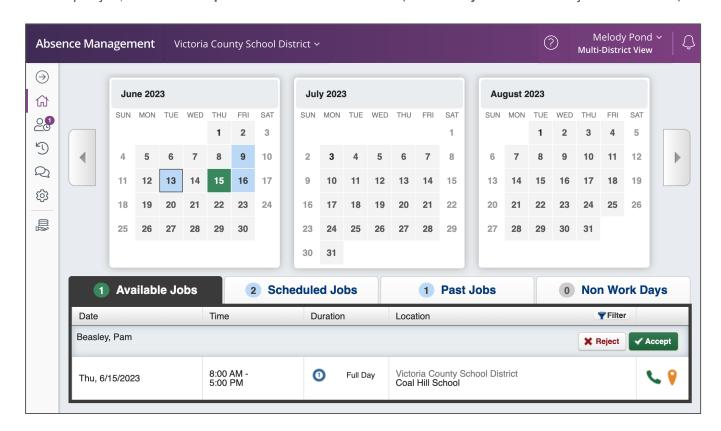
If you cannot recall your credentials, use the recovery options or click the "**Having trouble signing in?**" link for additional troubleshooting details.

SEARCHING FOR AVAILABLE JOBS



Review available jobs directly on the homepage or via the "Available Jobs" option in your side navigation. These potential jobs appear in green on the calendar and in list form under the "Available Jobs" tab.

To accept a job, click the **Accept** button beside the absence (or click **Reject** to remove a job from the list).





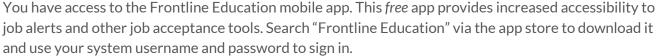
Melody Pond ~ Multi-District View

GETTING HELP AND RESOURCES

If you have questions, click **Help Resources** in the top purple bar of your application. View your Organization Admin's contact details or select **Frontline Support** to access learning resources.

MOBILE OPTIONS

Mobile App



Call Options for Absence Management

To call, dial **1-800-942-3767**. You will be prompted to enter your ID number (followed by the # sign), then your PIN number (followed by the # sign).

If an available job has not been filled by another substitute two days before the absence is scheduled to start, the system will automatically begin to call substitutes and try to fill the job.

When the system calls you, be sure to say a loud and clear "Hello" after answering. It will call about one job at a time, even if you are eligible for other jobs. You can always call in to hear a list of *all* available jobs.

When You Call into Absence Management

- Find available jobs Press 1
- Review or cancel upcoming jobs Press 2
- Review or cancel a specific job Press 3
- Review or change your personal information Press 4

When Absence Management Calls You

- Listen to available jobs Press 1
- Prevent Absence Management from calling again today Press 2
- Prevent Absence Management from ever calling again Press 9
- If interested in available jobs Press 1 and enter PIN, followed by the # sign

ADDITIONAL RESOURCES

Sign in and search for the following topics in the Learning Center for next steps:

| Getting Started | Popular Questions | Frontline Mobile App |
|-----------------|-------------------|----------------------|
|-----------------|-------------------|----------------------|



